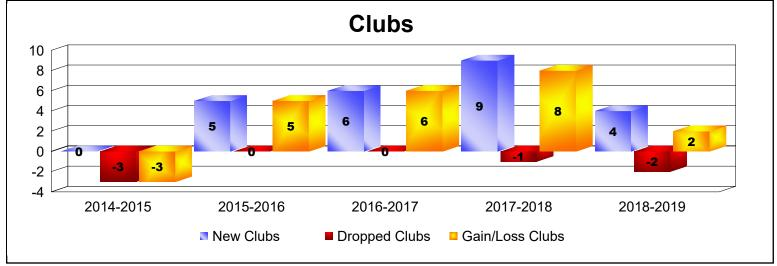
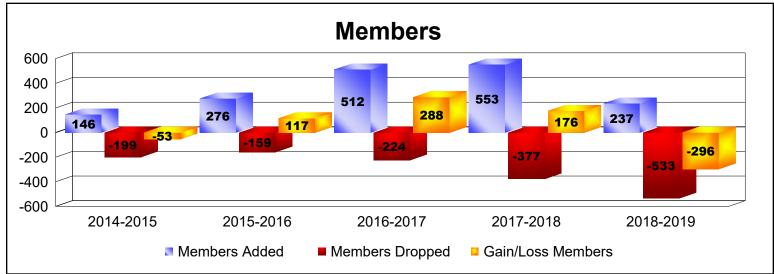
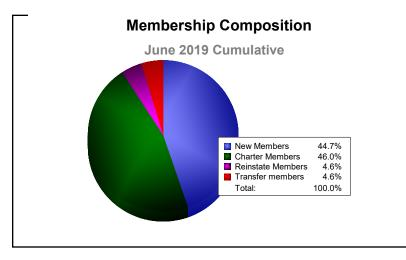
District B 7

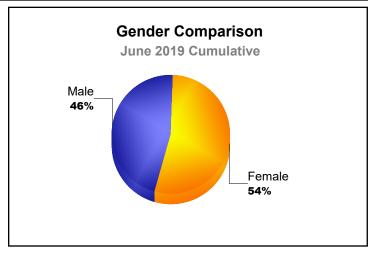
As of June 2019 Cumulative

Year	New Clubs	Dropped Clubs	Gain/ Loss Clubs	New Members	Charter Members	Reinstate Members	Transfer Members	Total Member Added	Total Members Dropped	Gain/ Loss Members
2014-2015	0	-3	-3	116	8	11	11	146	-199	-53
2015-2016	5	0	5	159	113	4	0	276	-159	117
2016-2017	6	0	6	355	142	7	8	512	-224	288
2017-2018	9	-1	8	277	223	28	25	553	-377	176
2018-2019	4	-2	2	106	109	11	11	237	-533	-296
Average	5	-1	4	203	119	12	11	345	-298	46









MBR0065 Page 1 of 1 10/23/2019 1:29:24PM